



DATASHEET Part No. P822602 Product: Embedded Broadband LTE antenna

Part No. P822602

Universal Broadband Embedded LTE Antenna

700 / 750 / 850 / 900 / 1800 / 1900 / 2100 / 2700 MHz



M2M / Automotive / IoT

700 – 1000 MHz 1700 - 2700 MHz

KEY BENEFITS Reduced Costs and Time-to-Market

Standard antenna eliminates design fees, redesign cycle time and minimize risk associated with a customer solution. Quicker time to market.

Greater Flexibility with Unique Form Factors

Ethertronics' IMD technology helps to deliver advanced ergonomic designs without adverse impact on product performance.

RoHS Compliant

Comply with latest RoHS requirements **APPLICATIONS**

- M2M
 - Automotive Cellular LPWA
 - Healthcare RPMA
 - Point of Sale LTE CAT-M

LoRa

- Tracking
- NB-IoT
- Sigfox

Ethertronics' Prestta series of Isolated Magnetic Dipole[™] (IMD) embedded antennas address the challenges facing today's product designers. IMD's high performance and isolation characteristics offer better connectivity and minimal interference.

Stays in Tune

IMD antenna technology provides superior RF field containment, resulting in less interaction with surrounding components. Ethertronics IMD antennas resist detuning; providing a robust radio link regardless of the usage position.

Prestta antennas use patented IMD technology in a stamped metal configuration to provide high performance. IMD antennas requires a smaller design keep-out area, carry lower program development risk which yields a quicker time-to-market, without sacrificing RF performance.

Electrical Specifications

Measurements taken with a matching circuit on a 140 x 50 mm ground plane.

	9						-	-
LTE Cellular Bands (MHz)	700 ~ 746	746 ~ 787	824 ~ 896	880 ~ 960	1710 - 1880	1850~ 1990	1920~ 2170	2500 ~ 2700
Peak Gain	1.1 dBi	1.7 dBi	1.8 dBi	2.2 dBi	3.9 dBi	3.8 dBi	3.4 dBi	3.6 dBi
Average Efficiency	56 %	67%	68%	68%	75%	68%	72%	54%
VSWR Match	VSRW < 2.5:1 over the whole frequency range							
Power Consumption	2 Watt CW							
Feed Point Impedance	50 Ohms unbalanced							

Mechanical Specifications

Dimensions	50.0 x 8.0 x 3.2 mm (L x W x T)			
Variant	P822601 : Mirrored version of P822602			
RF & Mechanical Mounting	RF and Ground feed pads are SMT attached to main PCB			
Weight	2.63 grams			
Packaging	Tape & Reel, P822602 - 1,500 pieces per reel			

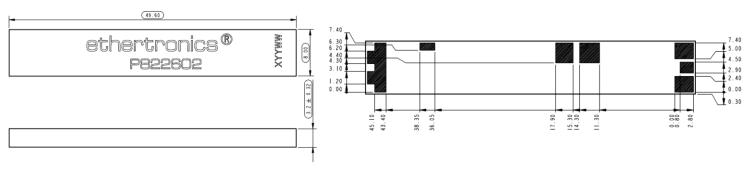
www.ethertronics.com



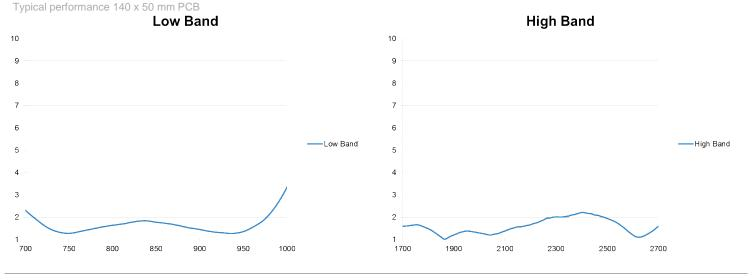
Universal Broadband Embedded LTE Antenna Specifications.

Antenna dimensions

Typical performance 140 x 50 mm PCB, for references only (mm)

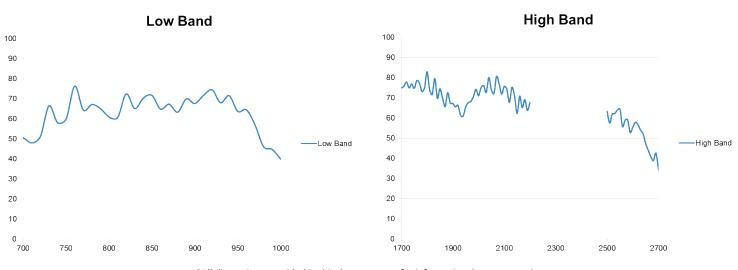


Typical VSWR



Typical Efficiency

Typical performance 140 x 50 mm PCB



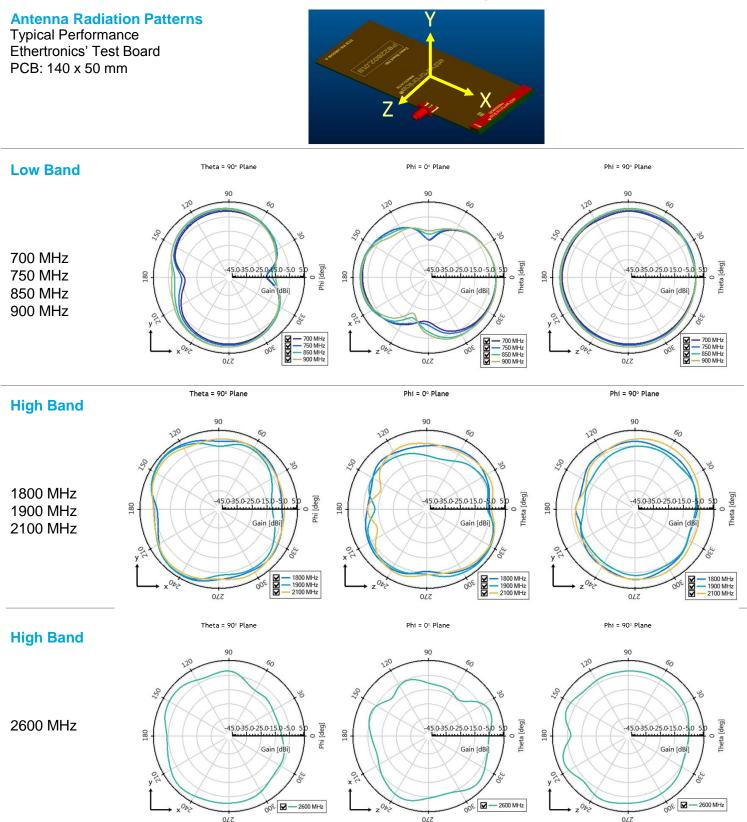
*All dimensions provided in this document are for informational purposes only.

© 2017 Ethertronics Incorporated.

tel +(1) 858.550.3820 | fax +(1) 858.550.3821 email: info@ethertronics.com 5501 Oberlin Drive, Suite 100 San Diego, CA 92121 - USA



Universal Broadband Embedded LTE Antenna Specifications



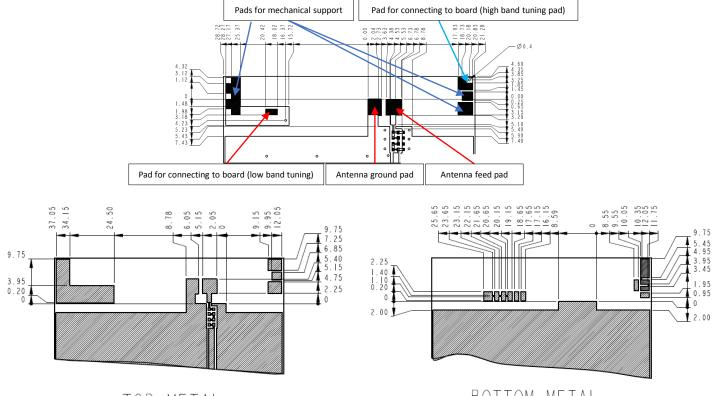
*All dimensions provided in this document are for informational purposes only.



Universal Broadband Embedded LTE Antenna Specifications.

Mechanical Pad layout

For references only (mm)

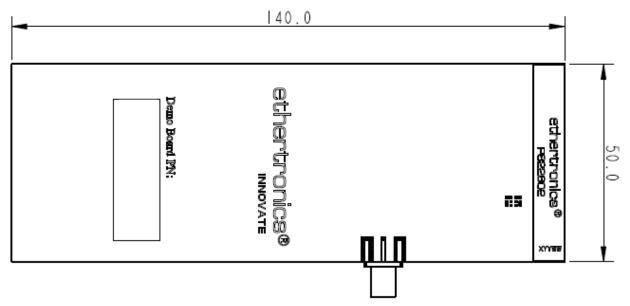


TOP METAL

BOTTOM METAL

Demo Board Photo

For references only (mm)



*All dimensions provided in this document are for informational purposes only.